United States Department of Agriculture National Agricultural Statistics Service



Minnesota Ag News – Crop Progress & Condition



Minnesota Field Office · 375 Jackson St, Ste 610 · St. Paul, MN 55101 (651) 728-3113 fax (855) 271-9802 · www.nass.usda.gov/mn Cooperating with the Minnesota Department of Agriculture

November 14, 2022

Media Contact: Dan Lofthus

Minnesota had 4.8 **days suitable for fieldwork** for the week ending November 13, 2022, according to the USDA's National Agricultural Statistics Service. Much of the state received significant rainfall.

Topsoil moisture supplies were rated 21 percent very short, 39 percent short, 40 percent adequate, and 0 percent surplus. **Subsoil moisture** supplies were rated 19 percent very short, 37 percent short, 44 percent adequate, and 0 percent surplus.

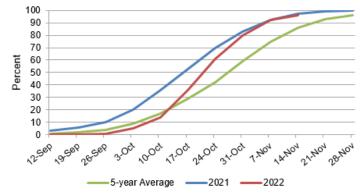
Corn harvested for grain reached 96 percent, on pace with last year and about two weeks ahead of the 5-year average. Corn moisture content of grain at harvest averaged 16 percent. **Sunflowers** were 93 percent harvested, two weeks behind last year but a week ahead of the 5-year average.

Crop Progress as of November 13, 2022

Item	This	Last	Last	5-year
	week	week	year	avg
	(percent)	(percent)	(percent)	(percent)
Corn harvested for grain	96	92	96	86
Sunflowers harvested	93	87	99	87

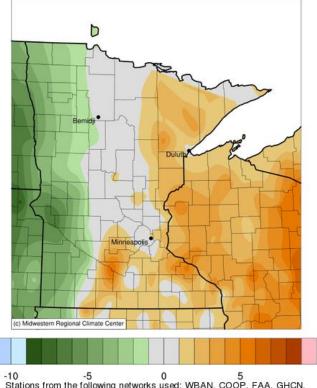
Days Suitable for Fieldwork and Soil Moisture Condition as of November 13, 2022

Item	This week	Last week	Last year
	(days)	(days)	(days)
Days suitable	4.8	6.1	4.0
	(percent)	(percent)	(percent)
Topsoil moisture			
Very short	21	23	2
Short	39	40	12
Adequate	40	37	77
Surplus	0	0	9
Subsoil moisture			
Very short	19	19	5
Short	37	39	21
Adequate	44	42	68
Surplus	0	0	6



Corn for Grain Harvested - Minnesota

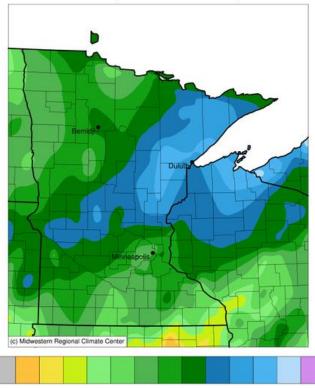
Average Temperature (°F): Departure from 1991-2020 Normals November 07, 2022 to November 13, 2022



-10 -5 0 5 Stations from the following networks used: WBAN, COOP, FAA, GHCN, ThreadEx, CoCoRaHS, WMO, ICAO, NWSLI, Midwestern Regional Climate Center cli-MATE: MRCC Application Tools Environment Generated at: 11/14/2022 10:16:55 AM CST

Accumulated Precipitation (in)

November 07, 2022 to November 13, 2022



0.01 0.05 0.1 0.2 0.3 0.5 0.75 1 1.5 2 2.5 3 4 Stations from the following networks used: WBAN, COOP, FAA, GHCN, ThreadEx, CoCoRaHS, WMO, ICAO, NWSLI, Midwestern Regional Climate Center cli-MATE: MRCC Application Tools Environment Generated at: 11/14/2022 10:18:33 AM CST